

product catalog 2022



## Recessed LED Downlight

Direct recessed LED downlight is an ideal replacement for traditional recessed lighting. At only 15% of the incandescent consumption, these LED replacement downlights produce extremely high lumen output. Innovated with lens, diffuser and reflector provide uniform illumination with minimum glare for a lifetime of 50000 hours of maintenance-free operation, and this elegant design product equipped with a smooth dimming features and it is compatible with majority of dimmer from the market. Energy Star and CEC compliance ready with an easy installation make this product ideal for new construction or retrofit application. Furthermore, the smart downlight series work with Google Assistant, Amazon Alexa or APP, customers can easily set preferred color, brightness and programmable timer by using smartphone or voice control, providing quality and vivid lighting experience which adapt to different location and create variety atmosphere.












luminum frame

Tunable CCT

ulti size lectable Dimmable

Integral Box







available in square

#### **LED Slim Recessed Downlight**

- Die cast aluminum housing routes heat away from electrical components
- High quality PMMA light guide plate creates uniform light, edge to edge, for every lit space
- Smooth dimming feature and compatible with a wide variety of dimmers
- 120V 120-277V and 120-347V, 50/60Hz available





available in square










ALUMINUM MULTI SIZE SELECTABLE LIGHT GUIDE CONSTRUCTION SELECTABLE VOLTAGE PLATE







available in square

#### **5CCT Selectable Recessed Downlight**

- Die cast aluminum housing routes heat away from electrical components
- High quality PMMA light guide plate creates uniform light, edge to edge, for every lit space
- Smooth dimming feature and compati-ble with a wide variety of dimmers
- 120V 120-277V and 120-347V, 50/60Hz available





available in square



TUNABLE CCT












ALUMINUM MULTI SIZE CONSTRUCTION SELECTABLE SELECTABLE LIGHT GUIDE VOLTAGE PLATE







#### Single CCT-CCT Selectable LED Slim Recessed downlight Intergrated J-BOX

- All-in-one solution is built with an integral junction box that eliminates the need for traditional recessed housing, mounts directly into ceiling
- Offer an attractive visual aesthetic both round and square apertures
- Available in wide range of color temperature from 2700K-5000K or 5CCT selectable









BLE MULTI SIZE
E SELECTABLE

INTEGRAL





#### INTERCHANGEABLE TRIM

OPTION 1

OPTION 2





### **Trimless Downlight**

- Durable airtight aluminum body
- Type IC, Air-Tight & Wet
- Flangeless installation, provide a more high-end looking
- No housing required, easy and fast installation
- 100%-10% dimming capability. This fixture is compatible with industry standard forward-phase I reverse-phase and TRIAC/ELV dimmers







ALUMINUM CONSTRUCTION

DIMMABLE

HOURS



#### 2 inch Gimbal Downlight

- Durable Aluminum body with adjustable gimbal
- Tilting gimbal light source for directional lighting
- Dimming: TRIAC down to 10%
- Suitable for WET LOCATION
- 40° beam angle, with 30° tilt.





# 3/4 inch COB Gimbal Downlight

- Easy install spring clips with J-Box built in eliminates can Type IC, Air-Tight & Wet
- No Housing Required
- Suitable for WET LOCATION
- Dimmable: Compatible with most dimmers down to 10%
- 40° beam angle, with 30° tilt"







WET LOCATION









TILT ANGLE DIMMABLE

LE RATED





### 4/6 inch Deep Baffle Downlight

- Easy install spring clips with J-Box built in eliminates can
- Type IC, Air-Tight & Wet
- No Housing Required
- Aluminum die -cast construction
- I.C. rated for direct contact with insulation
- Suitable for WET LOCATION
- Dimmable: Compatible with most dimmers down to 10%





DIMMABLE



RATED



WET LOCATION





#### Framless Recessed LED Downlight

available in square

- Die cast aluminum housing routes heat away from electrical components
- Trimless with a better light effect
- Available in wide range of color temperature from 2700K-5000K or 5CCT selectable







MULTI SIZE SELECTABLE SELECTABLE VOLTAGE






## **DOB Solution Downlight Retrofits**

- High transmission frosted PC lens to reduce glare
- Driver on Board Solution
- Smooth dimming feature and compatible with a wide variety of dimmers





DIMMABLE REDUCED GLARE



## **Eco Downlight Retrofits**


- High transmission forsted PC lens to reduce glare
  Smooth dimming feature and compatible with a wide variety of dimmers




DIMMABLE

REDUCED GLARE









# Single CCT-CCT Selectable LED Disk Downlight Retrofits

- High transmission frosted PC lens to reduce glare
- Color temperature 27/30/35/40/50k CCT selectable, can be changed before, during or after installation









METAL



PLASTIC

#### Motion Sensor LED Disk Downlight Retrofits


- High transmission frosted PC lens to reduce glare
- Smooth dimming feature and compatible with a wide variety of dimmers



DIMMABLE

REDUCED GLARE

30



## Round

- One piece plastic flange. Injection molded white, applied Satin Nicke or black
- High transmittance lens allowing for smooth, comfortable light pattern
- Integral class 2 driver







**EVEN & SOFT** 

INTEGRAL

MULTI SIZE SELECTABLE







ALUMINUM CONSTRUCTION

EVEN & SOF













- High transmittance lens allowing for smooth, comfortable light pattern
- For Retrofit or new construction installations
- COB solution with 25° 35° 45°, Adjustable Beam Angle
- Adjustable 3 level lumen output and 5CCT select color temperature
- Expected lifetime 50,000 hours and backed by a 5 years warranty







• Engineered heat sink provides passive cooling for optimum heat management of the LED engine.

STEEL

HOUSING

ADJUST

VERTICALLY

PASSIVE

COOLING





- Die-cast aluminum housing with durable paint finish-Plastic optical lens is protected by gasket tempered glass clear cover-aluminum extruded heat sink designed to facilitate heat dissipation to reduce LED junction temperature maintaining lighting output and life span of the LED
- Photocell provides automatic on/off for optional
- Wall mount, pendant mount and surface mount are available













#### **LED Cylinder Lighting** Round-Square COB Solution

- Different beam angle of optical lens options
- Ambient temperature -20°C 45°C
- 5 years limited warranty









#### RECESSED LED DOWNLIGHT

product catalog | 2022



#### RECESSED LED DOWNLIGHT

product catalog | 2022



www.ljclight.cn



Hangzhou Lijiacheng Electric Co., Ltd.

Address: Gaohong Industrial Park Lin'an District Hangzhou China 311307

Tel: +86-571- 6110 5661 Fax: +86-571-6110 5663 E-mail: Chris@ljclight.com